

# 7087 - Horizontal Pinchweld Adapters

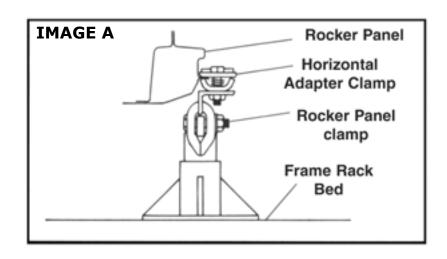
Patent Pending Made In USA



# Auto Body Toolmart Champ Frame Straightening Equipment, Inc.

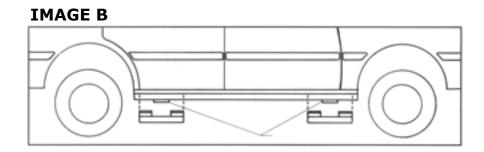
2545 Millennium Dr. • Elgin, IL 60124 • (800) 382-1200 www.autobodytoolmart.com

#### **Instructions**



The cutaway view (Image A) shows how the Champ Horizontal Pinchweld Adapters fasten to any standard vertical rocker clamp on all holding systems. The 1990 Honda Accord has a horizontal pinchweld instead of the normal vertical pinchweld found on the rocker panels of most vehicles. There are 4 small lifting tabs which appear as vertical pinchwelds. These small tabs are externally mounted pieces of sheet metal which are intended as jacking points for the car.

## WE DO NOT RECOMMENDED ATTEMPTING A HEAVY PULL FROM THESE TABS BECAUSE THEY WILL FAIL UNDER LOAD.

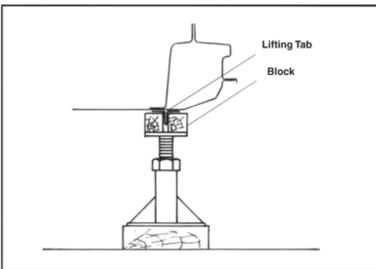


Locate each adapter so it straddles each lifting tab equally (Image B). This will provide a vertical flange long enough for a double-jaw rocker clamp on each torque box area.

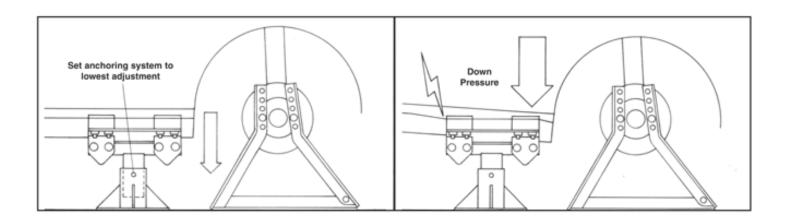
DO NOT INSTALL ADAPTERS BETWEEN THESE AREAS. Make sure to install all 4 adapters for adequate distribution of loads.

### **Instructions** (cont'd)





# WARNING! Incorrect hookups can result in damage to vehicle and/or anchoring system



Set anchoring system to lowest setting to keep the center of gravity as low as possible. Use of wheel supports will determine correct height to set anchoring system.

#### \*\*\*\*DISCLAIMER\*\*\*

Auto Body Tool Mart is not responsible for accidents and/or damage due to the misuse of this product.